### 8.89mmx8.89mm LED LIGHT BAR

Part Number: KB2855CGKD

Green

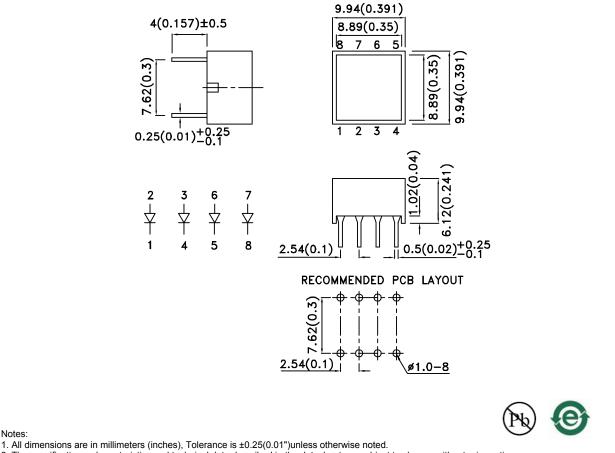
#### **Features**

- Uniform light emitting area.
- Easily mounted on P.C. boards.
- Flush mountable.
- Excellent on/off contrast.
- Can be used with panels and legend mounts.
- RoHS compliant.

#### Description

The Green source color devices are made with AlGaInP on GaAs substrate Light Emitting Diode.

#### Package Dimensions& Internal Circuit Diagram



Notes:

2. The specifications, characteristics and technical data described in the datasheet are subject to change without prior notice.

DATE: NOV/19/2013 **DRAWN: D.N.Huang**  PAGE: 1 OF 6 ERP: 1334000643

Selection Guide Part No.	Dice	Lens Type	lv (mc @ 20		
			Min.	Тур.	
KB2855CGKD	Green (AlGaInP)	Green Diffused	80	140	
NB2033COND		Oreen Dinused	*20	*48	

Notes:

1. Luminous intensity/ luminous Flux: +/-15%. \*Luminous intensity value is traceable to the CIE127-2007 compliant national standards.

#### Electrical / Optical Characteristics at TA=25°C

Symbol	Parameter	Device	Тур.	Max.	Units	Test Conditions
λpeak	Peak Wavelength	Green	574		nm	I⊧=20mA
λD [1]	Dominant Wavelength	Green	570		nm	I⊧=20mA
Δλ1/2	Spectral Line Half-width	Green	20		nm	I⊧=20mA
С	Capacitance	Green	15		pF	VF=0V;f=1MHz
VF [2]	Forward Voltage	Green	2.1	2.5	V	I⊧=20mA
lr	Reverse Current	Green		10	uA	VR=5V

Notes:

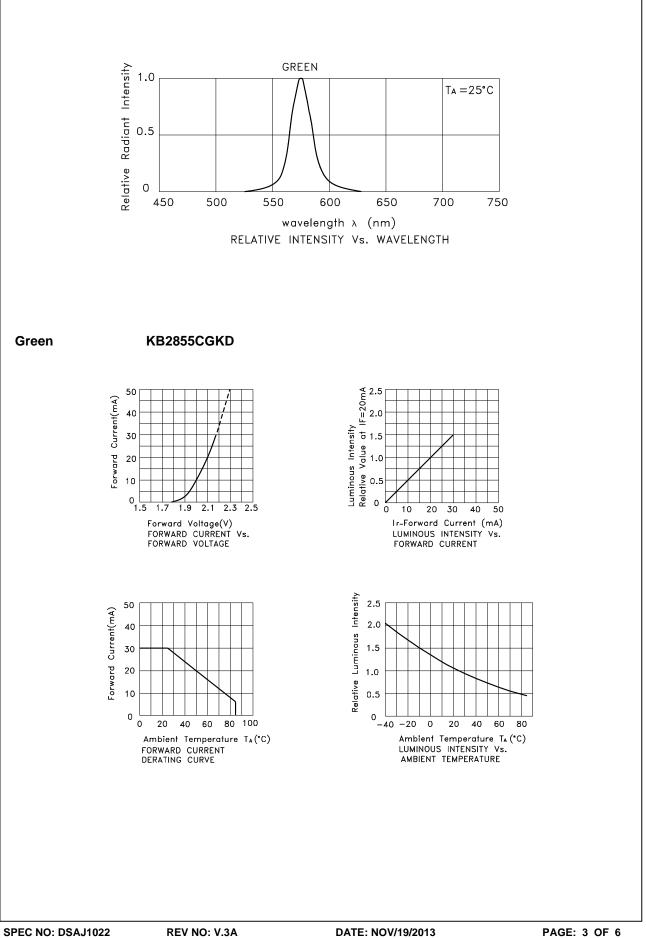
1.Wavelength: +/-1nm. 2. Forward Voltage: +/-0.1V.

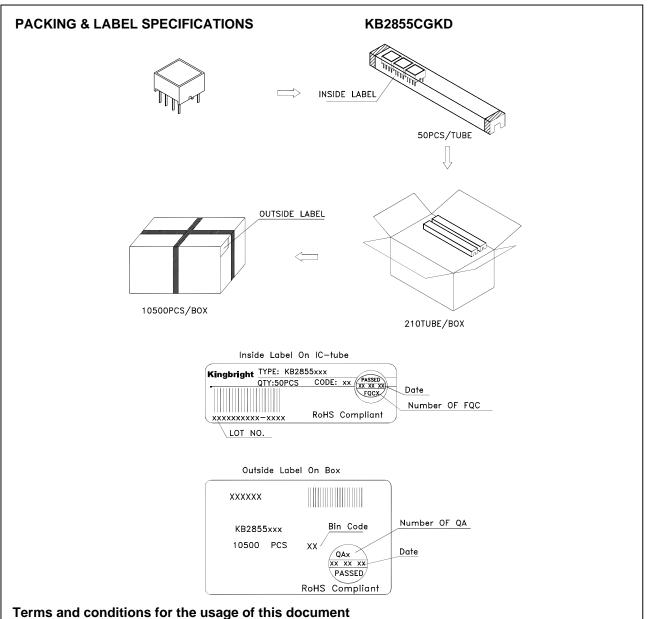
3. Wavelength value is traceable to the CIE127-2007 compliant national standards.

#### Absolute Maximum Ratings at TA=25°C

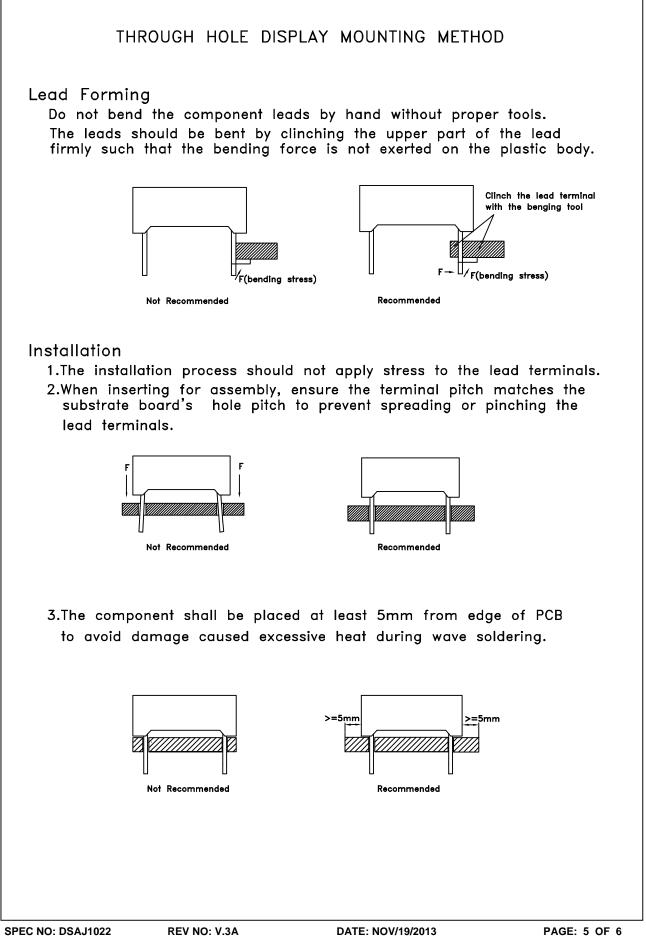
Parameter	Green	Units		
Power dissipation	75	mW		
DC Forward Current	30	mA		
Peak Forward Current [1]	150	mA		
Reverse Voltage	5	V		
Operating / Storage Temperature	perature -40°C To +85°C			
Lead Solder Temperature[2]	260°C For 3-5 Seconds			

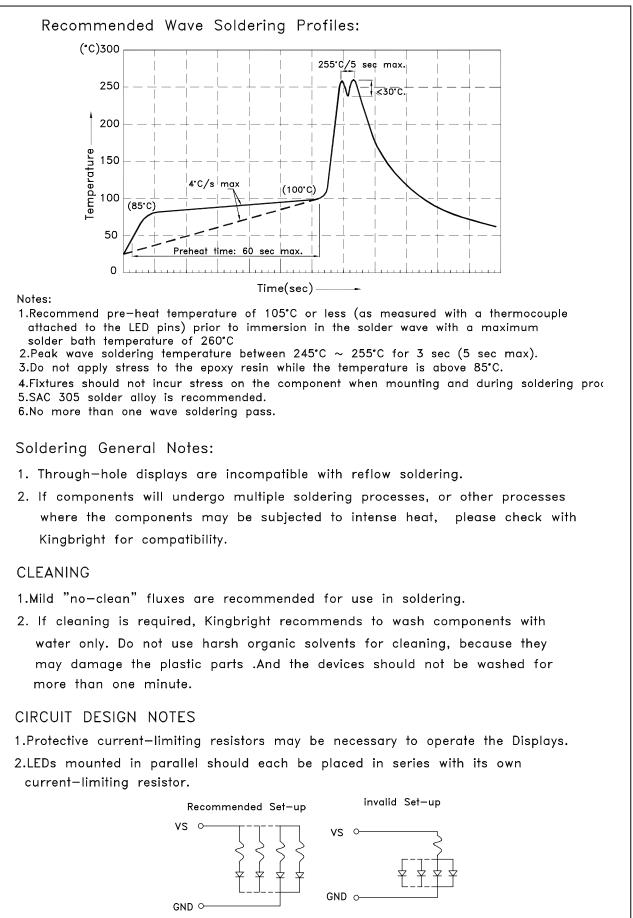
Notes: 1. 1/10 Duty Cycle, 0.1ms Pulse Width. 2. 2mm below package base.





- 1. The information included in this document reflects representative usage scenarios and is intended for technical reference only.
- 2. The part number, type, and specifications mentioned in this document are subject to future change and improvement without notice. Before production usage customer should refer to the latest datasheet for the updated specifications.
- 3. When using the products referenced in this document, please make sure the product is being operated within the environmental and electrical limits specified in the datasheet. If customer usage exceeds the specified limits, Kingbright will not be responsible for any subsequent issues.
- 4. The information in this document applies to typical usage in consumer electronics applications. If customer's application has special reliability requirements or have life-threatening liabilities, such as automotive or medical usage, please consult with Kingbright representative for further assistance.
- 5. The contents and information of this document may not be reproduced or re-transmitted without permission by Kingbright.
- 6.All design applications should refer to Kingbright application notes available at <a href="http://www.KingbrightUSA.com/ApplicationNotes">http://www.KingbrightUSA.com/ApplicationNotes</a>





REV NO: V.3A CHECKED: Joe Lee DATE: NOV/19/2013 DRAWN: D.N.Huang PAGE: 6 OF 6 ERP: 1334000643